

09/06/2024

To: Board of Directors

From: Maria Catron Executive Director

Subject: Agenda Information

Oak Ridge Community Development Corporation

Regular Board Meeting Agenda Thursday, September 12, 2024 76 Honeysuckle Ln. Oak Ridge, TN 37830 IMMEDIATELY FOLLOWING THE ORHA MEETING

- I. Roll Call
- II. Public Comment
- III. Approval of the Minutes of the Previous Meeting
 - a. July
- IV. Report of Financials
 - a. May
- V. Report of the Chief Executive Officer (CEO)
- VI. Report of Committees
- VII. Unfinished Business
 - a. Home Rehab Grant Update
 - b. Redevelopment Discussion
- VIII. New Business
 - IX. Announcements
 - X. Adjournment

Persons wanting to comment on matters that are germane to items on the agenda for a meeting shall give notice of their desire to offer comments, during the Public comment period, prior to the start of the meeting. Comments will be limited to three (3) minutes.

Copies to:

Oak Ridge Community Development Corporation Board of Directors City Clerk Oak Ridge City Council The Oak Ridger

A REGULAR MEETING OF THE BOARD OF DIRECTORS OF THE OAK RIDGE COMMUNITY DEVELOPMENT CORPORATION HELD ON THURSDAY, JULY 17, 2024

The Board of Directors of the Oak Ridge Community Development Corporation met in a Regular Meeting at 76 Honeysuckle Lane, Oak Ridge, Tennessee on Wednesday, the 17th of July 2024, immediately following the ORHA Board Meeting.

Upon	Roll	Call.	the	following	were	present

Directors:

Anne Dunthorn, Director Jean Lantrip, Director Tom Beehan, President

Staff:

Maria Catron, Executive Director Kaye Helton, Staff Jim Ratliff, Staff

Visitors:

None

President Beehan declared a quorum and called the meeting to order at 1:16 PM.

RESOLUTION #176

A resolution of the Oak Ridge Community Development Corporation Board of Directors for approval of the June 20th, Regular Board Meeting minutes as submitted.

Director Dunthorn moved that the resolution be adopted.

Director Lantrip seconded the motion with the following vote resulting:

AYES Beehan Dunthorn Lantrip NAYES None

Resolution Adopted.

RESOLUTION # 177

A resolution of the Oak Ridge Community Development Corporation Board of Directors for approval of the April 2024 Financial Reports as submitted.

President	Secretary
There being no further business, Pres	sident Beehan adjourned the meeting at 1:25 PM.
Resolution Adopted.	
Dunthorn	
Lantrip	
Beehan	None
AYES	NAYES
Director Dunthorn moved that the res Director Lantrip seconded the motion	1

8/20/2024 2:48:10PM

Report Selections

Preview

ORHA Development Corporation Balance Sheet

Authority 3 Page 1 of 1

May, 2024

	Balance
Assets	
Current Assets 1 Cash - TNBank 3 Cash - 106 Waddell Place 4 Cash - 108 Waddell Place 5 Cash - 111 Waddell Place 6 Cash - TORCH 16 Accounts Receivable	84,969.31 19,852.34 8,155.90 23,152.02 15,010.21 2,382.01
Total Current Assets	153,521.79
Non-Current Assets 171 Land 172 Construction In Progress Total Fixed Assets	104,591.57 199,728.34
Total Assets	457,841.70
Liabilities	
Current Liabilities 301 Accounts Payable - Low Rent	51,787.99
Total Current Liabilities	51,787.99
Non-Current Liabilities 470 Loans Payable - Noncurrent	197,278.21
Total Non-Current Liabilities	197,278.21
Total Liabilities	249,066.20
Net Assets	
Unrestricted Net Position Current Year Net Income (Loss)	214,037.91 (5,212.41)
Total Net Assets	208,825.50
Total Liabilities and Net Assets	457,891.70

8/20/2024 2:48:38PM Preview

ORHA Development Corporation Board Operating Statement

Authority 3 Page 1 of 1

May, 2024

	Monthly Totals	Year-to-Date Totals
Income		
Interest Income	2.07	16.65
Home Sales	0.00	238,000.00
OTHER INCOME - DONATIONS	0.00	73,500.00
Operating Income	2.07	311,516.65
Expenses		
Salaries - Administrative	2,848.34	19,878.19
Legal Expenses	0.00	1,998.37
Staff Training	0.00	795.00
Accounting Expenses	100.00	1,125.00
Employee Benefits Expenses	753.12	5,142.95
Sundry	0.00	1,301.55
Administrative Contracts	0.00	392.20
DOWN PAYMENT ASSISTANCE EXPENSE	0.00	14,280.00
Advertising	0.00	2,529.43
Membership Dues and Fees	0.00	150.00
Water	19.17	191.70
Electricity	24.23	378.98
Sewage	26.30	263.00
Other Utilities Expense	1.87	18.84
Materials - OM&O	0.00	1,752.91
LABOR	1,148.91	
CONTRACT COST		9,917.97
Pest Control	0.00	1,553.99
TORCH Unit Turnaround	1,211.00	1,691.00
	100.00	7,991.41
Landscaping Contracts	240.00	1,590.00
Garbage - OM&O	15.20	152.00
Payments in Lieu of Taxes	0.00	1,385.00
Interest Expense	745.77	6,379.67
EMPLOYEE BENEFITS - MAINT	549.68	4,574.79
Operating Expenses	7,783.59	85,433.95
Operating Profit / (Loss)	(7,781.52)	226,082.70
Non-Operating Expenses		
Cost of Assets Sold	0.00	231,295.11
Non-Operating Expenses	0.00	231,295.11
Profit/(Loss)	(7,781.52)	(5,212.41)
ort Selections		

8/20/2024 2:49:04PM

Preview


ORHA Development Corporation Board Operating Statement / Budget

Authority 3 Page 1 of 1

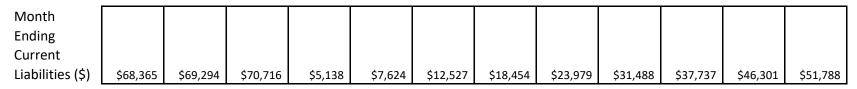
May, 2024

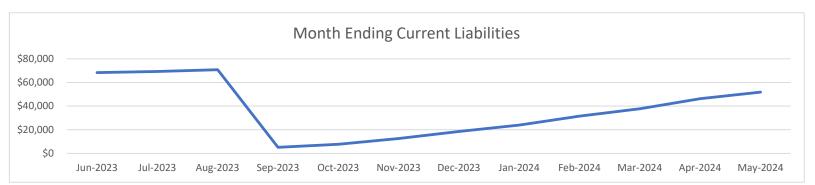
Monthly		B. 8. 41.1					
Totals	<u>PUM</u>	<u>Monthly</u> <u>Budget</u>	<u>PUM</u>	YTD Totals	<u>PUM</u>	YTD Budget	PUM
2.07	0.00	2.91	0.00	16.65	0.00	23.28	0.00
0.00	0.00				0.00		0.00
0.00	0.00		0.00		0.00		0.00
0.00		53,750.00	0.00		0.00	430,000.00	0.00
0.00	0.00	2,157.33	0.00	0.00	0.00	17,258.64	0.00
0.00	0.00	1,362.33	0.00	0.00	0.00	10,898.64	0.00
0.00	0.00	0.00	0.00	73,500.00	0.00	0.00	0.00
2.07	0.00	99,052.56	0.00	311,516.65	0.00	792,420.48	0.00
2,848.34	0.00	2,058.08	0.00	19,878.19	0.00	16,464.64	0.00
0.00	0.00	333.33	0.00	1,998.37	0.00	2,666.64	0.00
0.00	0.00	0.00	0.00	795.00	0.00	0.00	0.00
0.00	0.00	6.25	0.00	0.00	0.00	50.00	0.00
100.00	0.00	162.50	0.00	1,125.00	0.00	1,300.00	0.00
753.12	0.00	334.16	0.00	5,142.95	0.00	2,673.28	0.00
0.00	0.00	500.00	0.00	1,301.55	0.00	4,000.00	0.00
0.00	0.00	237.50	0.00	392.20	0.00	1,900.00	0.00
0.00	0.00	0.00	0.00	14,280.00	0.00	0.00	0.00
0.00	0.00	100.00	0.00	2,529.43	0.00	00.008	0.00
	0.00	0.00	0.00	150.00	0.00	0.00	0.00
	0.00		0.00	191.70	0.00	0.00	0.00
	0.00	0.00	0.00	378.98	0.00	0.00	0.00
	0.00	0.00	0.00	263.00	0.00	0.00	0.00
				18.84	0.00	0.00	0.00
					0.00		0.00
					0.00		0.00
				·	0.00		0.00
					0.00		0.00
							0.00
				•			0.00
				•			0.00
							0.00
							0.00
							0.00
549.68	0.00	89.25	0.00	4,574.79	0.00	714.00	0.00
7,783.59	0.00	44,849.88	0.00	85,433.95	0.00	358,799.04	0.00
(7,781.52)	0.00	54,202.68	0.00	226,082.70	0.00	433,621.44	0.00
0.00	0.00	46,500.00	0.00	231,295.11	0.00	372,000.00	0.00
0.00	0.00	46,500.00	0.00	231,295.11	0.00	372,000.00	0.00
(7,781.52)	0.00	7,702.68	0.00	(5,212.41)	0.00	61,621.44	0.00
	Totals 2.07 0.00 0.00 0.00 0.00 0.00 0.00 2.07 2,848.34 0.00 0.00 100.00 753.12 0.00 0.00 0.00 0.00 0.00 19.17 24.23 26.30 1.87 0.00 1,148.91 0.00 0.00 1,211.00 100.00 240.00 15.20 0.00 745.77 549.68 7,783.59 (7,781.52)	Totals POM 2.07 0.00 0.00 0.00 0.00 0.00 0.00 0.00 0.00 0.00 0.00 0.00 0.00 0.00 0.00 0.00 0.00 0.00 0.00 0.00 0.00 0.00 0.00 0.00 0.00 0.00 0.00 0.00 0.00 0.00 0.00 0.00 1.87 0.00 0.00 0.00 1.87 0.00 0.00 0.00 1.211.00 0.00 1.000 0.00 1.520 0.00 0.00 0.00 7,783.59 0.00 0.00 0.00 0.00 0.00 0.00 0.00	Totals PUM Budget 2.07 0.00 2.91 0.00 0.00 113.33 0.00 0.00 41,666.66 0.00 0.00 53,750.00 0.00 0.00 2,157.33 0.00 0.00 1,362.33 0.00 0.00 0.00 2.07 0.00 99,052.56 2,848.34 0.00 2,058.08 0.00 0.00 333.33 0.00 0.00 0.00 0.00 0.00 334.16 0.00 0.00 500.00 0.00 0.00 500.00 0.00 0.00 500.00 0.00 0.00 0.00 0.00 0.00 0.00 0.00 0.00 0.00 19.17 0.00 0.00 19.17 0.00 0.00 19.17 0.00 0.00 1.87 0.00 0.00 1.87 <	Totals	Totals PUM Budget PUM Y1D 16tals 2.07 0.00 2.91 0.00 16.65 0.00 0.00 113.33 0.00 0.00 0.00 0.00 41,666.66 0.00 0.00 0.00 0.00 53,750.00 0.00 238,000.00 0.00 0.00 1,362.33 0.00 0.00 0.00 0.00 0.00 0.00 73,500.00 2.07 0.00 99,052.56 0.00 311,516.65 2.848.34 0.00 2,058.08 0.00 19,878.19 0.00 0.00 0.00 333.33 0.00 1,998.37 0.00 0.00 0.00 0.00 795.00 0.00 0.00 0.00 0.00 795.00 0.00 0.00 0.00 1,125.00 795.00 0.00 0.00 162.50 0.00 1,125.00 0.00 0.00 162.50 0.00 1,315.55	Totals PUM Budget PUM T1D totals PUM 2.07 0.00 2.91 0.00 16.65 0.00 0.00 0.00 113.33 0.00 0.00 0.00 0.00 0.00 41,666.66 0.00 0.00 0.00 0.00 0.00 0.00 0.00 0.00 0.00 0.00 0.00 0.00 0.00 0.00 0.00 0.00 0.00 0.00 0.00 0.00 0.00 0.00 0.00 0.00 0.00 0.00 0.00 2,848.34 0.00 2,058.08 0.00 19,878.19 0.00 0.00 0.00 0.00 0.00 795.00 0.00 0.00 0.00 0.00 1,998.37 0.00 0.00 0.00 0.00 0.00 795.00 0.00 0.00 0.00 0.00 0.00 0.00 0.00 0.00 10.00 0	2.07

ORHA Development Corporation









Net Income (Loss) (\$4,780) (\$2,367) \$7,928 (\$11,387) \$58,099 (\$9,946) (\$16,747) (\$13,396) (\$8,211) (\$6,247) (\$9,822) (\$7,782)

